COMMUNITY HEALTH NEEDS ASSESSMENT

NY

2

The

Ro

2022



| About CCMH | 3 |
|--|----|
| Executive Summary | 4 |
| Definition of Community Served | 5 |
| 2019 Implementation Strategy Report | 6 |
| Processes & Methods Used to Conduct the 2022CHNA | 7 |
| Sources of Data | 7 |
| Information Gaps | 8 |
| Collaborating Organizations & Community Input | 8 |
| Identified & Prioritized Community Health Needs | 9 |
| Implementation Strategies10- | 12 |
| Conclusion | 13 |
| Key Informant Team Members | 14 |
| Contact Information | 14 |
| Appendices | 15 |



ABOUT CCMH

Crawford County Memorial Hospital is a 25-bed critical access hospital located in Denison, Iowa. Opened to the public in 1951, CCMH has undergone many transformations during the last 70 years. The biggest transformation to date was the construction of a beautiful, state-of-the-art replacement facility located at 100 Medical Parkway in Denison. The CCMH replacement facility opened to the public in June 2011.

CCMH and the CCMH Medical Clinic offers a wide range of inpatient, outpatient and diagnostic services. The CCMH Medical Clinic is a provider-based rural health clinic that feature four family practice physicians and six advanced family medicine practitioners, as well as in-house specialists in General Surgery, Pediatrics, and Allergy Testing and Treatment. CCMH directs the Crawford County EMS and Ambulance Services and employs four emergency room physicians. CCMH is certified as a Level IV Trauma Center in Iowa.

Overall, the hospital has 265 dedicated employees. With a total payroll of more than \$20 million annually, Crawford County Memorial Hospital provides a significant economic impact on the area's local economy.

Mission Statement

To provide convenient access to safe, high quality, patient-centered healthcare by skilled and trusted professionals, while exceeding customer expectations.

99

Values

66

Professionalism, Respect, Integrity, Dedication, Excellence

With the implementation of the Patient Protection and Affordable Care Act (PPACA) in 2010, every health care organization in the United States is required to complete a Community Health Needs Assessment (CHNA) once every 3-5 years. As such, these organizations are tasked with identifying community health needs for action by engaging other interested community partners and surveying residents in the community served.

With input from these sources, as well as research into the current health statistics and data, an implementation strategy must be adopted by the end of the same taxable year in which the CHNA was conducted.

The CHNA is considered to be conducted in the taxable year the written report of its findings is made widely available to the public.

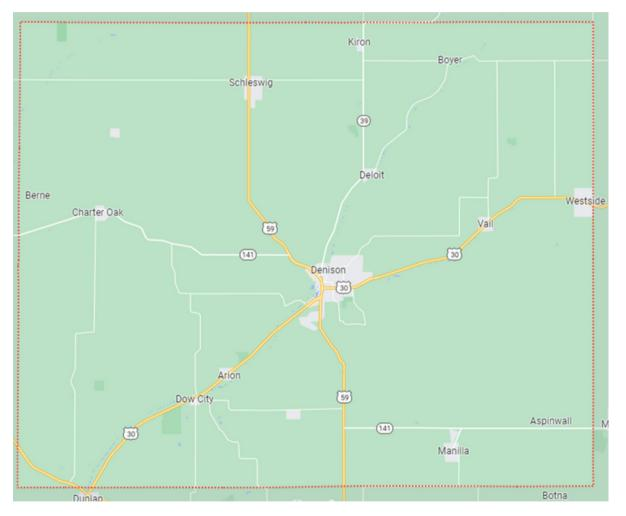
The implementation strategy is considered to be adopted when it is approved by the governing body of the health care organization.

All Crawford County health care organizations are in compliance in preparing the Community Health Needs Assessment plan and written implementation strategies. Community health statistics compiled by governmental and educational entities, along with a blind community survey and community input meetings, were used to determine needs and strategies. From these identified needs and strategies, a written implementation plan was devised.

The Patient Protection and Affordable Care Act was designed with several outcomes in mind including an increase in access to health care services, reduction of costs related to service delivery, and an improved quality of care. The written implementation strategies address each of these outcomes with an overarching goal of providing services that will benefit the entire community.

DEFINITION OF THE COMMUNITY SERVED

The health care organizations in Crawford County, including Crawford County Memorial Hospital, serve approximately 17,000 people, with an additional 5,000 residents in communities and rural areas in the neighboring counties of Harrison, Shelby, Ida, Sac, Carroll, and Monona in West Central Iowa. This is primarily attributable to the geographic nature of the location of Crawford County Memorial Hospital.



Map of Crawford County, Iowa

2019 IMPLEMENTATION STRATEGY REPORT

Crawford County Memorial Hospital's 2019-2021 Community Health Needs Assessment allowed for community members to identify three priority areas in which to focus efforts to improve health within Crawford County. Based on the priorities identified, the following activities were undertaken and completed in collaboration with other community, governmental, civic, and faith-based groups.



Priority I. Expansion of Child Care options in Denison

- Created and made available to the community a listing of available child care providers in the service area.
- Provided public education on the need for additional child care services, especially as an economic development issue.
- Donated a decommissioned CCMH transport vehicle to a new child care facility in Crawford County.

Priority I. Support for additional low-to-moderate income housing

- Provided letters of support to local housing and economic development authorities, grant making sources, and private developers.
- Partnered with local agencies to provide information on the availability of social services to low income, immigrant, and refugee populations.





Priority I. Address ongoing Mental Health/Drug Abuse treatment needs through strategic partnerships

- CCMH provides free transportation for patients to meet with mental health counselors at CCMH, Plains Area Mental Health Center, and Rosecrance Jackson Centers
- Partnered with Rolling Hills mental health region to provide tele-health mental health services in the CCMH Emergency Department for those in crisis.

Nonetheless, accomplishments were severely constrained by the onset of COVID-19 in March of 2020. In-person programming and education for the community was paused while Crawford County Memorial Hospital reallocated the vast majority of its financial and human resources to combat the epidemic.

PROCESSES AND METHODS USED TO CONDUCT THE 2022 CHNA

The Community Health Needs Assessment data gathering for this report and implementation methods came from several different approaches.

Community Survey Approach

A public survey, attached as **Appendix A**, was posted to the internet and Crawford County residents were invited to take part. Additionally, the survey was sent to major employers who were asked to forward the link to the survey for their employees to participate. A total of 176 surveys, in English and Spanish, were returned and the data compiled for this report as **Appendix B**.

Existing Data Approach

Current existing statistical data is used to obtain insights about the well-being of people in Crawford County, Iowa. Sources of this existing data include the Iowa Department of Public Health, the University of Wisconsin survey of health data for each county in Iowa, and others.

Key Informant Approach

The Key Informant Approach identifies community leaders and decision makers who are knowledgeable about the community and can accurately identify priority needs and concerns. In this particular instance, leaders and frontline workers at Crawford County Memorial Hospital were invited to take part in the needs discovery and discussion.

Sources of Data

Data from the CARES Engagement Network Health Indicators Report (https://idph.iowa.gov/Portals/1/userfiles/291/cares-full/Crawford.pdf), as well as the 2022 U.S. News and World Report Healthiest Community Ratings (https://www.usnews.com/news/healthiest-communities/iowa/crawford-county), and the 2022 Crawford County Health Rankings from the University of Wisconsin Population Health Institute / Robert J. Woods Foundation (Appendix C), were used in guiding the design of the CHNA online survey and the key informant meeting.

Culturally competent care continues to be an important topic due to the wide ranges of cultures in Crawford County. Most Central American and South American countries are represented in Crawford County, as well as many from African nations and East Asian countries unfamiliar with American medicine and the processes for healthcare.

As indicated in the previous section, to address some of these concerns, the Community Health Needs Assessment survey was translated into Spanish.

INFORMATION GAPS

In gathering the survey data and other results, cultural and language barriers created information gaps to learn more about the health care needs of the local minority populations, including the Latino, Sundanese, and Burmese, among others. Many of the immigrants are unable to read and write in their native language or dialect. It is very difficult to gain useful information from local minority residents who are unfamiliar with the English language and customs, or to relate their own cultural issues that may center on tribal or religious topics.

Through a recent survey of the local meat processing plants, upwards of 15 different languages and dialects are now spoken in Denison. This disparity of languages makes it difficult to reach representatives of the varying minority populations in Crawford County.

The lack of data from minorities included in the survey, or from the Key Informant meetings, does create a degree of uncertainty regarding overall attitudes regarding community health needs. However, Crawford County Memorial Hospital employs Spanish-language interpreters to assist patients with health care needs and education. For those residents who speak a different language or use a dialect, CCMH engages the Language Line services.



"Upwards of 15 different languages and dialects are now spoken in Denison. This disparity of languages makes it difficult to reach representatives of the varying minority populations in Crawford County."

COLLABORATING ORGANIZATIONS & COMMUNITY INPUT

The COVID-19 pandemic has had an impact on this Community Health Needs Assessment process. CCMH will hold additional focus groups in 2023 to help better refine this CHNA plan.

IDENTIFIED NEEDS

The preliminary results of the Crawford County health surveys, as well as the sources of existing data as noted above, were the basis of the discussion with the healthcare focus group.

After reviewing survey results and existing data, the following health needs in Crawford County were identified (in no particular order):

- Access to Healthcare
- Addiction Counseling & Services
- Affordable / Quality Housing
- Affordable Childcare / Daycare
- Behavioral & Mental Health Services
- Cultural Competence
- Diabetes / Chronic Disease Management

- Food Security
- Health insurance
- Obesity Prevention / Healthy Eating
- Respite Care
- STD Prevention & Education
- Transportation
- Urgent Care

PRIORITIZED NEEDS

Access to Health Care

This need was selected because of the overwhelming identification of the issue by community members as well as focus group participants.

02

Obesity Prevention

This need was selected because the management of obesity is a top priority for both the community as well as medical providers. By focusing on the prevention of obesity, Crawford County Memorial Hospital can help the community achieve a healthier lifestyle through consistent community engagement and resource allocation.

03

Mental Health

This need was selected because of the ongoing challenges with finding mental health providers and appropriate services. In addition, survey and focus group members noted that the behavioral health and substance abuse delivery system in the region is difficult to access and fragmented.

PRIORITY I. ACCESS TO HEALTH CARE

Access to affordable, quality health care is important to physical, social and mental health. Access to Care includes the timely use of personal health services to achieve the best outcomes through three distinct steps: entering the health care system; accessing a location where needed health care services are provided; and finding a health care provider whom the patient trusts and can communicate with.

Healthcare Access made up a large percentage of the discussion during the focus groups. For some, the concerns around healthcare access involved physical barriers, like lack of transportation, while others brought up issues such as health literacy, health insurance status, language barriers, and stigma in rural communities.

Local Assets & Area Resources

- CCMH Medical Clinic
- St. Anthony Clinic
- Crawford County Community Health
- Local Pharmacies
- Public & Private Employers
- Public Transit Region 12
- Plains Area Mental Health Center
- Rosecrance Jackson Centers
- Western Iowa Tech Community College

Community Challenges & Perceptions

- Lack of insurance
- Lack of urgent care / after-hours appointments
- Lack of transportation
- Language barriers
- Medicaid/Insurance coverage gaps
- Prescription costs
- Above average poverty rate

Focus group recommended tactics:

- Increase public awareness of available public programs addressing health care coverage, primary care access and related social services;
- Maintain partnerships with Crawford County Public Health to bring education and training opportunities to the community.
- Offer a "Nurse Line" for after-hour calls.
- Continue to grow CCMH Community Wellness Events to provide low-cost health screenings.
- Support local organizations dedicated to training healthcare professionals to fill current needs (i.e. Western Iowa Tech Community College).

*** This report is considered a living document and will be updated as needed. CCMH will continue to work with our Population Health Department and other partners to develop appropriate strategies and tactics to address these identified community needs.

PRIORITY II. OBESITY PREVENTION

Obesity, and the resulting health consequences, are influenced by behaviors such as dietary patterns, physical activity, the food and physical activity environment, and nutrition education. Obesity is linked to many serious health problems, including type 2 diabetes, heart disease, stroke, and some types of cancer. Some racial/ethnic groups are more likely to have obesity, which increases their risk of chronic diseases.

According to University of Wisconsin Population Health Institute 2022 County Health Rankings & Roadmaps (CHR&R) report, the obesity prevalence in the adult population (age 18+) in Crawford County is 39%, compared to 34% in all of Iowa.

Local Assets & Area Resources

- CCMH Dietician Services & Diabetes Management Program
- CCMH Population Health
- Public Health
- Local Health Systems
- Crawford County Parks & Rec
- Local Fitness Centers

Community Challenges & Perceptions

- High poverty rate
- Lack of high-quality food sources
- Inactivity / limited recreational activities & rec centers
- Unhealthy eating patterns
- Confusing "Diet" for "Nutrition"
- Lack of timely appointments
- Lack of non-surgical weight loss programs

Focus group recommended tactics:

- Increase public awareness of healthy lifestyles and its impact on chronic disease prevention by offering education classes and programs for families to build knowledge and skills.
- Run healthy eating / living campaigns on social media.
- Provide and support community programs designed to increase physical activity.
- Increase collaboration with community partners to improve access to healthy food, physical activity and healthy lifestyle services and supports.
- Train providers on healthy lifestyle behaviors.
- Improve practices for prevention, screening, diagnosis, and treatment of overweight and obesity.

*** This report is considered a living document and will be updated as needed. CCMH will continue to work with our Population Health Department and other partners to develop appropriate strategies and tactics to address these identified community needs.

PRIORITY III. MENTAL HEALTH

Mental health disorders are medical conditions that disrupt a person's thinking, feeling, mood, ability to relate to others, and daily functioning. Mental health issues are associated with increased rates of smoking, physical inactivity, obesity, and substance abuse. As a result, these physical health problems can lead to chronic disease, injury, disability, and death (including overdose or suicide).

Adequate access to mental health, behavioral heath and substance-abuse treatment is critical for population health.

Local Assets

& Area Resources

- Plains Area Mental Health Center
- Rolling Hills Mental Health Region
- Crawford County Mental Health/Veterans Affairs
- Rosecrance Jackson Centers

Community Challenges & Perceptions

- Lack of service providers
- Lack of urgent care / after-hours appointments
- Lack of transportation
- Language barriers

Focus group recommended tactics:

- Maintain partnerships with Crawford County Mental Health/Veterans Affairs; Plains Area Mental Health Center; Rolling Hills Mental Health Region; and, Crawford County law enforcement personnel, to bring treatment to patients with mental health or drug abuse issues as locally as possible.
- Foster a closer relationship with law enforcement and EMS personnel through education concerning patients who experience an opioid drug overdose.
- Continue partnerships with Plains Area Mental Health Center and Rosecrance Jackson Centers to counsel those with mental health or drug abuse issues.
- Renew efforts for public education regarding mental health through the use of news releases, social media posts, personal visits, and group presentations.
- Support physicians and medical providers in behavioral health and continuing education programs.

*** This report is considered a living document and will be updated as needed. CCMH will continue to work with our Population Health Department and other partners to develop appropriate strategies and tactics to address these identified community needs.

IMPLEMENTATION & EVALUATION

This report is considered a living document and will be updated as needed. CCMH will continue to work with our Population Health Department and other partners to develop appropriate strategies and tactics to address these identified community needs.

CONCLUSION

The purpose of the CHNA process is to develop and document key information on the health and wellbeing of the communities served by Crawford County Memorial Hospital. This report will be used by internal stakeholders, non-profit organizations, government agencies, and other community partners of CCMH to guide the implementation strategies and community health improvement efforts as required by the Affordable Care Act. This 2022 CHNA will also be made available to the broader community as a useful resource for further health improvement efforts.

The written implementation plan will be monitored over the next three years for changes and modifications. As such, this plan is considered an evolving document, not a static "snapshot". As new strategies for success are developed, the implementation plan will be modified to meet the changing needs of our local populations.

Crawford County Memorial Hospital hopes this report offers a meaningful and comprehensive understanding of the most significant needs for residents of Crawford County and surrounding area(s). Please visit this public website (https://www.ccmhia.com) for more information.

APPROVAL BY THE CRAWFORD COUNTY MEMORIAL HOSPITAL BOARD OF TRUSTEES

To ensure that CCMH's efforts meet the needs of the community and have a lasting and meaningful impact, the 2022 CHNA was presented to the Crawford County Memorial Hospital Board of Trustees for approval and adoption on December 19, 2022. Although an authorized body of the hospital must adopt the CHNA and implementation strategy reports to be compliant with the provisions in the Affordable Care Act, adoption of the CHNA also demonstrates that the board is aware of the findings from the community health needs assessment, endorses the priorities identified, and supports the strategy that has been developed to address prioritized needs.

CCMH Key Informant Team Members

Brandi Mefferd, Marketing & Development Coordinator Brooke Attanasio, Nurse Director of Med/Surg Cori Rayevich, Ambulance Services Coordinator Danielle Watts, Nurse Director of Med/Surg Don Luensmann, Executive Director of Marketing & Development Heather Rasmussen, Chief Officer for Ancillary Services & Quality Jason Franklin, Chief Nursing Officer Julie Graeve, ARNP, Family Medicine Provider Kelby Eck, Director of Emergency Services Kelly Wieman, Director of Rehab Services Michael Delong, Immunization and Immunology Specialist Nancy Meier, Population Health Nurse Sara Gaul, Population Health Manager

Data Sources

lowa Department of Public Health https://idph.iowa.gov

Survey Monkey (online survey software) https://www.surveymonkey.com/

University of Wisconsin Population Health Institute https://www.countyhealthrankings.org

U.S. News and World Report https://www.usnews.com

Contact Information

For questions regarding this report and the data contained therein, please contact:

Don Luensmann Executive Director of Marketing & Development

Crawford County Memorial Hospital 100 Medical Parkway, Denison, IA 51442

712.265.2515 dluensmann@ccmhia.com

APPENDIX A

2022 Crawford County Memorial Hospital Community Health Needs Assessment Survey

2022 CRAWFORD COUNTY MEMORIAL HOSPITAL COMMUNITY HEALTH NEEDS ASSESSMENT

2022 Crawford County Community Health Needs Assessment

Crawford County Memorial Hospital is conducting a Community Health Needs Assessment (CHNA) survey to better understand the health concerns and needs in the community. The information obtained from the CHNA will be used in the development of an action plan to help improve the health of our community members.

* 1. What are the biggest health issues or concerns in Crawford County? (Check all that apply)

| Lung Disease (Asthma, COPD) |
|--|
| Cancer |
| Diabetes |
| Substance Use/Abuse (alcohol, drugs [illegal and/or prescription], tobacco, vaping) |
| HIV/AIDS |
| Heart disease |
| Mental Health issues such as depression, anger, suicide, etc. |
| Obesity/Overweight |
| Sexually Transmitted Diseases |
| Stroke |
| Unsafe Sexual Behaviors |
| Aging issues such as Dementia/Alzheimer's Disease, hearing loss, memory loss, or arthritis |
| Dental health (including tooth pain) |
| Infectious diseases such as flu or food poisoning |
| Injuries such as falls, burns, or poisoning |
| I don't know |
| None of the above |
| |

 \ast 2. What keeps people in your community from seeking medical treatment? (Check all that apply)

| Lack of insurance | |
|---|--|
| Unable to pay co-pays | |
| Health services too far away | |
| Cultural or religious beliefs | |
| Fear (not ready to face health problem) | |
| Don't understand the need to see doctor | |
| Lack of urgent care/late night/weekend clinic a | ppointments |
| Transportation problems | |
| Child Care problems | |
| No appointments available | |
| Too long of a wait at the doctor's office | |
| Too long of a wait to get an appointment to see | doctor |
| No access to primary care physicians/doctors | |
| Language barrier/do not speak my language | |
| Don't know how to find doctors | |
| None/no barriers | |
| I don't know | |
| None of the above | |
| * 3. What is needed to improve the health o | of your family and neighbors? (Check all that apply) |
| Healthier food | |
| Job opportunities | |
| Mental health services | |
| Recreation facilities | |
| Community counselor / resource coordinator | |
| Transportation | |
| Wellness services | |
| Specialty physicians | |
| Safe places to walk/play | |
| Substance abuse rehabilitation services | |
| I don't know | |
| None of the above | |

* 4. What health screenings or education/information services are needed in your community? (Check all that apply)

| Cancer |
|-----------------------------------|
| Cholesterol |
| Blood pressure |
| Heart disease |
| Diabetes |
| Dental Screenings |
| Disease Outbreaks |
| Substance abuse |
| Nutrition |
| Exercise/Physical Activity |
| Emergency Preparedness |
| Eating Disorders |
| Falls Prevention |
| HIV/Sexually Transmitted Diseases |
| Mental Health |
| Safe Sex |
| Smoking Cessation |
| Vaccination/Immunizations |
| Prenatal care |
| I don't know |
| None of the above |

* 5. Where do you and your family get most of your health information? (Check all that apply)

* 9. In what ZIP code is your home located? (enter 5-digit ZIP code)

|). Gender: How do you identify? | |
|--|-------------------------|
| Male | O Transgender |
| Female | O Prefer not to respond |
| Non-binary/non-conforming | |
| 11. Which category below includes your age? | |
| Under 18 | |
| 18-29 | |
| 30-39 | |
| 40-49 | |
| 50-59 | |
| 60-69 | |
| 70-79 | |
| 80-89 | |
| 90+ | |
| 12. What is your racial/ethnic identification? | |
| White/Caucasian | |
| Black/African American | |
| Native American | |
| Asian | |
| Hispanic | |
| Multi-racial | |
| Other (please specify) | |
| | |
| 13. What is your highest level of education? | |
| K-8 grade | College Graduate |
| Some High School | Graduate School |
| High School Graduate | |
| Some College | \smile |
| Other (please specify) | |
| | |

14. To be entered into a drawing to win a 50 CDC gift card, please enter your email address.

| 2022 Crawford County Community Health Needs Assessment - Spanish | | | |
|---|--|--|--|
| Crawford County Memorial Hospital está realizando una encuesta de evaluación de necesidades de salud comunitaria (CHNA) para comprender mejor las preocupaciones y necesidades de salud en la comunidad. La información obtenida de la CHNA se utilizará en el desarrollo de un plan de acción para ayudar a mejorar la salud de los miembros de nuestra comunidad. | | | |
| * 1. ¿Cuáles son los mayores problemas o preocupaciones de salud en el condado de Crawford? (Marque todo lo que corresponda) | | | |
| Enfermedad pulmonar (asma, EPOC) | | | |
| Cáncer | | | |
| Diabetes | | | |
| Uso/abuso de sustancias (alcohol, drogas [ilegales y/o recetadas], tabaco, vapeo) | | | |
| VIH/SIDA | | | |
| Enfermedad del corazón | | | |
| Problemas de salud mental como depresión, ira, suicidio, etc. | | | |
| Obesidad/Sobrepeso | | | |
| Enfermedades de transmisión sexual | | | |
| Derrame cerebral | | | |
| Comportamientos sexuales inseguros | | | |
| Problemas de envejecimiento como demencia/enfermedad de Alzheimer, pérdida de audición, pérdida de memoria o artritis | | | |
| Salud dental (incluido el dolor de muelas) | | | |
| Enfermedades infecciosas como la gripe o intoxicación alimentaria | | | |
| Lesiones como caídas, quemaduras o envenenamiento | | | |
| No sé | | | |
| Ninguna de las anteriores | | | |
| | | | |
| | | | |

* 2. ¿Qué impide que las personas de su comunidad busquen tratamiento médico? (Marque todo lo que corresponda)

| Falta de seguro |
|---|
| No puede pagar los copagos |
| Los servicios de salud demasiado lejos |
| Creencias culturales o religiosas |
| Miedo (no estar preparado para afrontar un problema de salud) |
| No entiendo la necesidad de ver al doctor |
| Falta de citas clínicas de atención de urgencia/a altas horas de la noche/los fines de semana |
| Problemas de transporte |
| Problemas de cuidado de niños |
| No hay citas disponibles |
| Demasiada espera en el consultorio del médico |
| Demasiada espera para obtener una cita para ver al médico |
| Sin acceso a médicos/médicos de atención primaria |
| Barrera del idioma/no hablo mi idioma |
| No sé cómo encontrar médicos |
| Ninguna/sin barreras |
| No sé |
| Ninguna de las anteriores |
| |
| * 3. ¿Qué se necesita para mejorar la salud de su familia y vecinos? (Marque todo lo qué |
| corresponda) |
| |
| Oportunidades de trabajo Servicios de salud mental |
| Instalaciones recreativas |
| |
| Consejero comunitario / coordinador de recursos |
| Transportación |
| Servicios de bienestar |
| Médicos especializados |
| Lugares seguros para caminar/jugar |
| Servicios de rehabilitación por abuso de sustancias |
| |
| Ninguna de las anteriores |

* 4. ¿Qué exámenes de salud o servicios de educación/información se necesitan en su

comunidad? (Marque todo lo que corresponda)

| Cáncer |
|--|
| Colesterol |
| Presión arterial |
| Enfermedad del corazón |
| Diabetes |
| Exámenes Dentales |
| Brotes de enfermedades |
| Abuso de sustancias |
| Nutrición |
| Ejercicio/Actividad Física |
| Preparación para emergencias |
| Trastornos de la alimentación |
| Prevención de caídas |
| VIH/Enfermedades de transmisión sexual |
| Salud mental |
| sexo seguro |
| Dejar de fumar |
| Vacunación/Inmunizaciones |
| Cuidado prenatal |
| No sé |
| Ninguna de las anteriores |

* 5. ¿De dónde obtienen usted y su familia la mayor parte de su información de salud? (Marque todo lo que corresponda)

| | Familia o amigos |
|--------------------------|--|
| | Periódicos/Revistas |
| | Biblioteca |
| | Internet / redes sociales |
| | Doctor / profesional de la salud |
| | Televisión |
| | Hospital |
| | Salud pública |
| | Radio |
| | Organización religiosa |
| | Escuela |
| | No sé |
| | Ninguna de las anteriores |
| \bigcirc | No |
| * 7 | ¿Tienes seguro médico? |
| \bigcirc | |
| () | |
| \bigcirc | Sí |
| 0 | |
| * 8. | Sí No |
| * 8. | Sí No No, pero lo hice en un momento anterior/trabajo anterior |
| * 8. | Sí No No, pero lo hice en un momento anterior/trabajo anterior ¿Qué idioma habla principalmente en casa? |
| * 8. | Sí No No, pero lo hice en un momento anterior/trabajo anterior ¿Qué idioma habla principalmente en casa? Inglés |
| * 8. | Sí No No, pero lo hice en un momento anterior/trabajo anterior ¿Qué idioma habla principalmente en casa? Inglés Español |

* 9. ¿En qué código postal se encuentra su casa? (ingrese el código postal de 5 dígitos)

| Masculino | Transgénero |
|--|------------------------------|
| Femenino | Prefiero no responder |
| No binario / no conforme | |
| 1. ¿Qué categoría a continuación incluye su | edad? |
| Menores de 18 años | |
| 18-29 | |
| 30-39 | |
| 40-49 | |
| 50-59 | |
| 60-69 | |
| 70-79 | |
| 80-89 | |
| 90+ | |
| 2. ¿Cuál es su identificación racial/étnica? | |
| Blanco / caucásico | |
| Negro / afroamericano | |
| Nativo americano | |
| Asiático | |
| Hispano | |
| Multirracial | |
| Otro (por favor especifique) | |
| | |
| 3. ¿Cual es tu nivel más alto de educación? | |
| Grado K-8 | 🔿 Graduado de la Universidad |
| Alguna educacion de la secundaria | Escuela de posgrado |
| Graduado de la secundaria | |
| Alguna educación de la universidad | - |
| Otro (por favor especifique) | |
| - | |
| | |

correo electrónico.

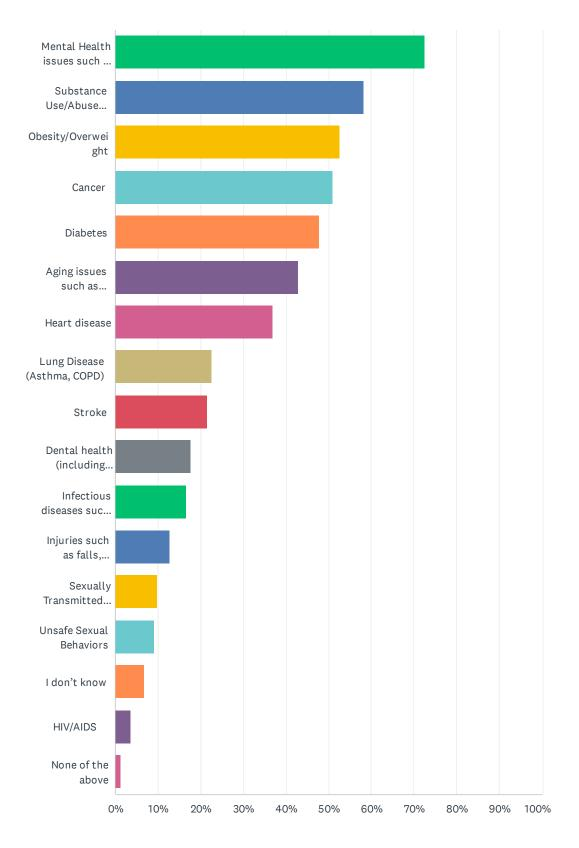
APPENDIX B 2022 CCMH CHNA Survey Data

2022 CRAWFORD COUNTY MEMORIAL HOSPITAL COMMUNITY HEALTH NEEDS ASSESSMENT

Q1 What are the biggest health issues or concerns in Crawford County? (Check all that apply)

Answered: 163 Skipped: 0

2022 Crawford County Community Health Needs Assessment



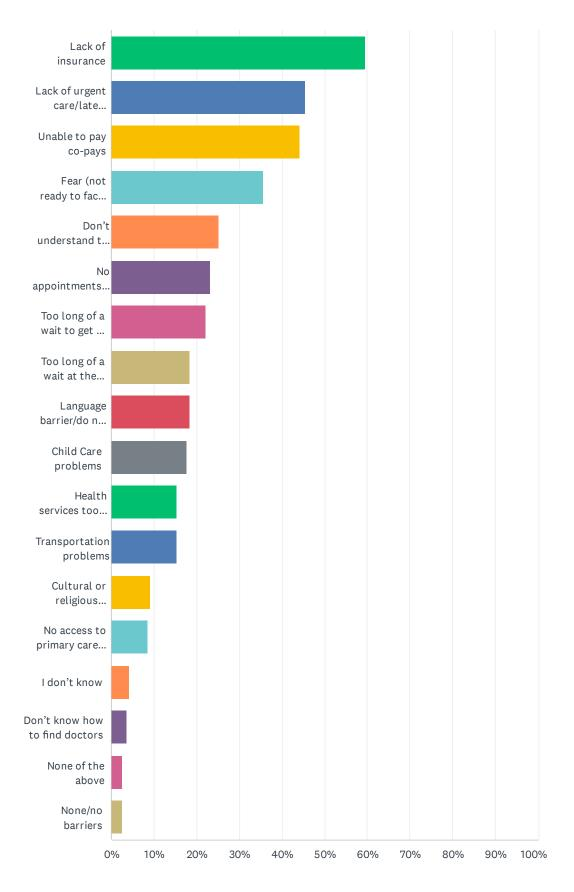
2022 Crawford County Community Health Needs Assessment

| ANSWER CHOICES | RESPONSES | |
|--|-----------|-----|
| Mental Health issues such as depression, anger, suicide, etc. | 72.39% | 118 |
| Substance Use/Abuse (alcohol, drugs [illegal and/or prescription], tobacco, vaping) | 58.28% | 95 |
| Obesity/Overweight | 52.76% | 86 |
| Cancer | 50.92% | 83 |
| Diabetes | 47.85% | 78 |
| Aging issues such as Dementia/Alzheimer's Disease, hearing loss, memory loss, or arthritis | 42.94% | 70 |
| Heart disease | 36.81% | 60 |
| Lung Disease (Asthma, COPD) | 22.70% | 37 |
| Stroke | 21.47% | 35 |
| Dental health (including tooth pain) | 17.79% | 29 |
| Infectious diseases such as flu or food poisoning | 16.56% | 27 |
| Injuries such as falls, burns, or poisoning | 12.88% | 21 |
| Sexually Transmitted Diseases | 9.82% | 16 |
| Unsafe Sexual Behaviors | 9.20% | 15 |
| I don't know | 6.75% | 11 |
| HIV/AIDS | 3.68% | 6 |
| None of the above | 1.23% | 2 |
| Total Respondents: 163 | | |

Q2 What keeps people in your community from seeking medical treatment? (Check all that apply)

Answered: 163 Skipped: 0

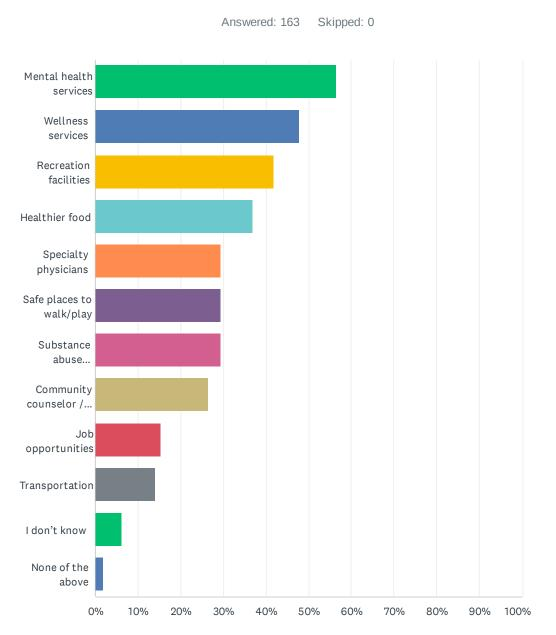
2022 Crawford County Community Health Needs Assessment



2022 Crawford County Community Health Needs Assessment

| ANSWER CHOICES | RESPONSES | |
|--|-----------|----|
| Lack of insurance | 59.51% | 97 |
| Lack of urgent care/late night/weekend clinic appointments | 45.40% | 74 |
| Unable to pay co-pays | 44.17% | 72 |
| Fear (not ready to face health problem) | 35.58% | 58 |
| Don't understand the need to see doctor | 25.15% | 41 |
| No appointments available | 23.31% | 38 |
| Too long of a wait to get an appointment to see doctor | 22.09% | 36 |
| Too long of a wait at the doctor's office | 18.40% | 30 |
| Language barrier/do not speak my language | 18.40% | 30 |
| Child Care problems | 17.79% | 29 |
| Health services too far away | 15.34% | 25 |
| Transportation problems | 15.34% | 25 |
| Cultural or religious beliefs | 9.20% | 15 |
| No access to primary care physicians/doctors | 8.59% | 14 |
| I don't know | 4.29% | 7 |
| Don't know how to find doctors | 3.68% | 6 |
| None of the above | 2.45% | 4 |
| None/no barriers | 2.45% | 4 |
| Total Respondents: 163 | | |

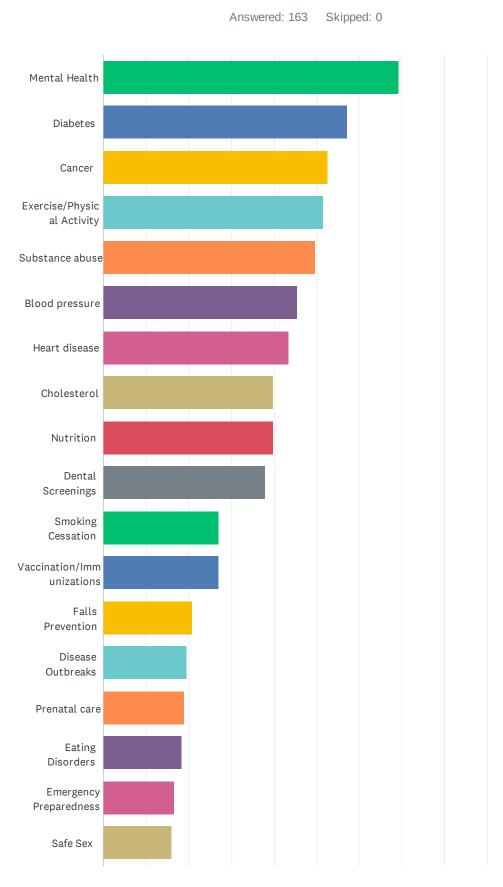
Q3 What is needed to improve the health of your family and neighbors? (Check all that apply)

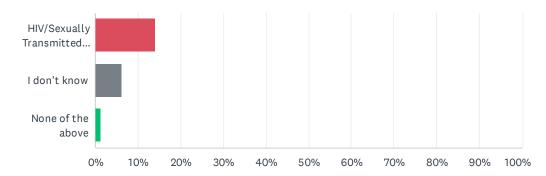


2022 Crawford County Community Health Needs Assessment

| ANSWER CHOICES | RESPONSES | |
|--|-----------|----|
| Mental health services | 56.44% | 92 |
| Wellness services | 47.85% | 78 |
| Recreation facilities | 41.72% | 68 |
| Healthier food | 36.81% | 60 |
| Specialty physicians | 29.45% | 48 |
| Safe places to walk/play | 29.45% | 48 |
| Substance abuse rehabilitation services | 29.45% | 48 |
| Community counselor / resource coordinator | 26.38% | 43 |
| Job opportunities | 15.34% | 25 |
| Transportation | 14.11% | 23 |
| I don't know | 6.13% | 10 |
| None of the above | 1.84% | 3 |
| Total Respondents: 163 | | |

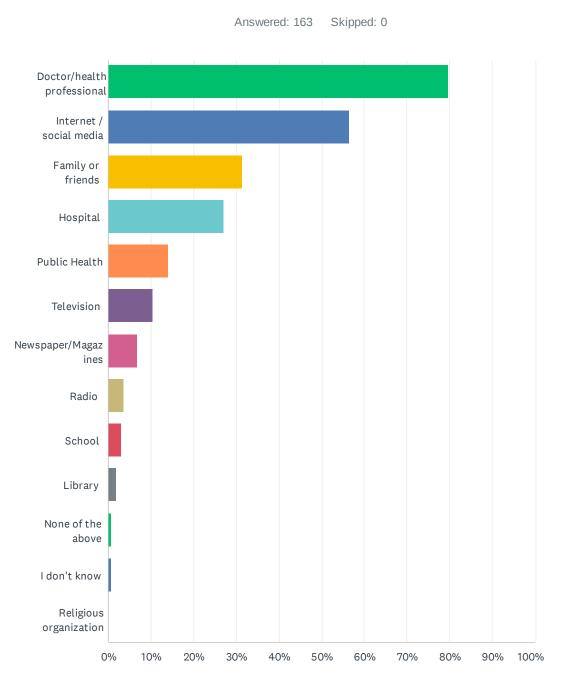
Q4 What health screenings or education/information services are needed in your community? (Check all that apply)





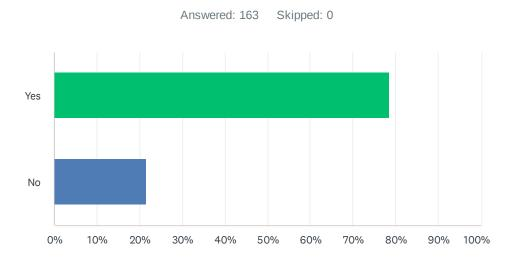
| ANSWER CHOICES | RESPONSES | |
|-----------------------------------|-----------|-----|
| Mental Health | 69.33% | 113 |
| Diabetes | 57.06% | 93 |
| Cancer | 52.76% | 86 |
| Exercise/Physical Activity | 51.53% | 84 |
| Substance abuse | 49.69% | 81 |
| Blood pressure | 45.40% | 74 |
| Heart disease | 43.56% | 71 |
| Cholesterol | 39.88% | 65 |
| Nutrition | 39.88% | 65 |
| Dental Screenings | 38.04% | 62 |
| Smoking Cessation | 26.99% | 44 |
| Vaccination/Immunizations | 26.99% | 44 |
| Falls Prevention | 20.86% | 34 |
| Disease Outbreaks | 19.63% | 32 |
| Prenatal care | 19.02% | 31 |
| Eating Disorders | 18.40% | 30 |
| Emergency Preparedness | 16.56% | 27 |
| Safe Sex | 15.95% | 26 |
| HIV/Sexually Transmitted Diseases | 14.11% | 23 |
| I don't know | 6.13% | 10 |
| None of the above | 1.23% | 2 |
| Total Respondents: 163 | | |

Q5 Where do you and your family get most of your health information? (Check all that apply)

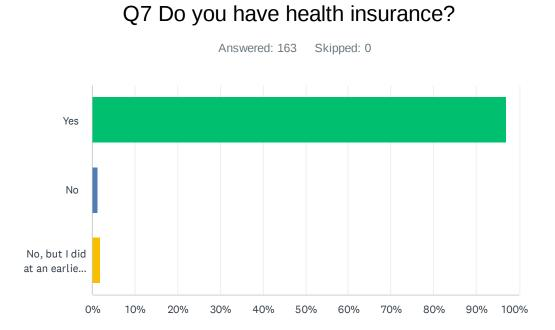


| ANSWER CHOICES | RESPONSES | |
|----------------------------|-----------|-----|
| Doctor/health professional | 79.75% | 130 |
| Internet / social media | 56.44% | 92 |
| Family or friends | 31.29% | 51 |
| Hospital | 26.99% | 44 |
| Public Health | 14.11% | 23 |
| Television | 10.43% | 17 |
| Newspaper/Magazines | 6.75% | 11 |
| Radio | 3.68% | 6 |
| School | 3.07% | 5 |
| Library | 1.84% | 3 |
| None of the above | 0.61% | 1 |
| I don't know | 0.61% | 1 |
| Religious organization | 0.00% | 0 |
| Total Respondents: 163 | | |

Q6 Have you had a routine physical exam in the past two years?



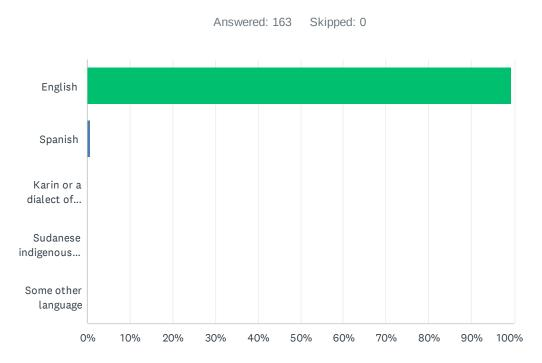
| ANSWER CHOICES | RESPONSES | |
|----------------|-----------|----|
| Yes | 78.53% 12 | 28 |
| No | 21.47% 3 | 35 |
| TOTAL | 16 | 53 |



| ANSWER CHOICES | RESPONSES | |
|---|-----------|-----|
| Yes | 96.93% | 158 |
| No | 1.23% | 2 |
| No, but I did at an earlier time/previous job | 1.84% | 3 |
| TOTAL | | 163 |

14/21

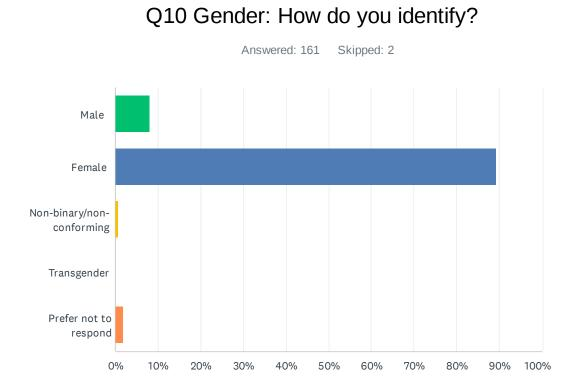
Q8 What language do you mainly speak at home?



| ANSWER CHOICES | RESPONSES |
|-------------------------------|------------|
| English | 99.39% 162 |
| Spanish | 0.61% 1 |
| Karin or a dialect of Burmese | 0.00% 0 |
| Sudanese indigenous languages | 0.00% 0 |
| Some other language | 0.00% 0 |
| TOTAL | 163 |

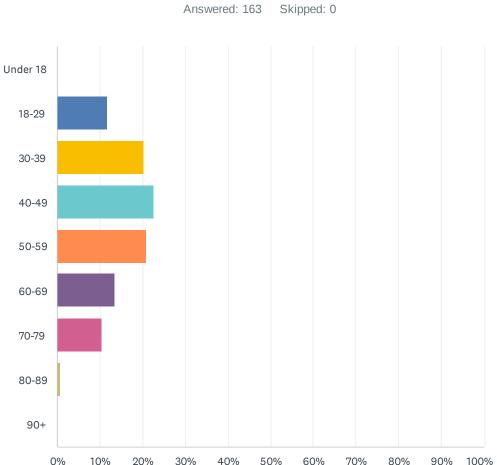
Q9 In what ZIP code is your home located? (enter 5-digit ZIP code)

Answered: 163 Skipped: 0



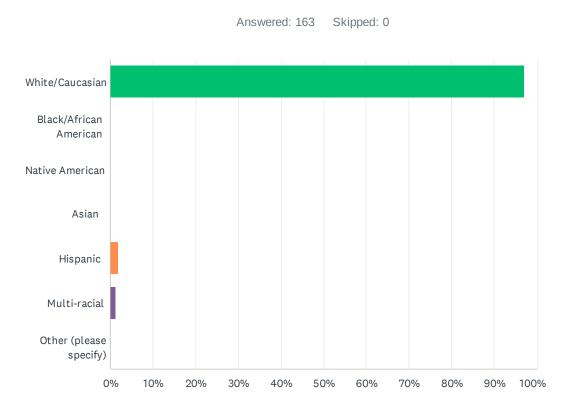
| ANSWER CHOICES | RESPONSES |
|---------------------------|------------|
| Male | 8.07% 13 |
| Female | 89.44% 144 |
| Non-binary/non-conforming | 0.62% 1 |
| Transgender | 0.00% 0 |
| Prefer not to respond | 1.86% 3 |
| TOTAL | 161 |

17/21



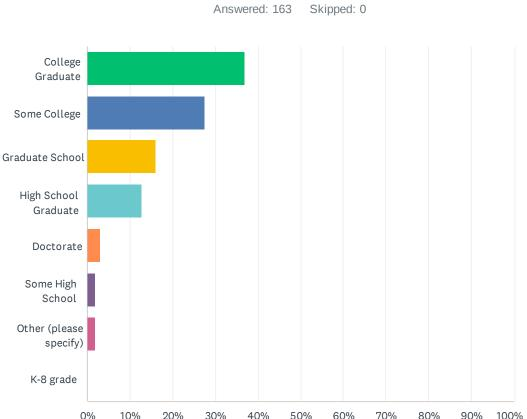
| | 80-89 | |
|----------------|---|-----|
| | 90+ | |
| | 0% 10% 20% 30% 40% 50% 60% 70% 80% 90% 100% | |
| | | |
| ANSWER CHOICES | RESPONSES | |
| Under 18 | 0.00% | 0 |
| 18-29 | 11.66% | 19 |
| 30-39 | 20.25% | 33 |
| 40-49 | 22.70% | 37 |
| 50-59 | 20.86% | 34 |
| 60-69 | 13.50% | 22 |
| 70-79 | 10.43% | 17 |
| 80-89 | 0.61% | 1 |
| 90+ | 0.00% | 0 |
| TOTAL | | 163 |
| | | |
| | | |

Q11 Which category below includes your age?



| Q12 What is your | racial/ethnic | identification? |
|------------------|---------------|-----------------|
|------------------|---------------|-----------------|

| ANSWER CHOICES | RESPONSES | |
|------------------------|-----------|-----|
| White/Caucasian | 96.93% | 158 |
| Black/African American | 0.00% | 0 |
| Native American | 0.00% | 0 |
| Asian | 0.00% | 0 |
| Hispanic | 1.84% | 3 |
| Multi-racial | 1.23% | 2 |
| Other (please specify) | 0.00% | 0 |
| TOTAL | | 163 |



Q13 What is your highest level of education?

Graduate School 0% 10% 20% 30% 40% 50% 60% 70% 80% 90% 100%

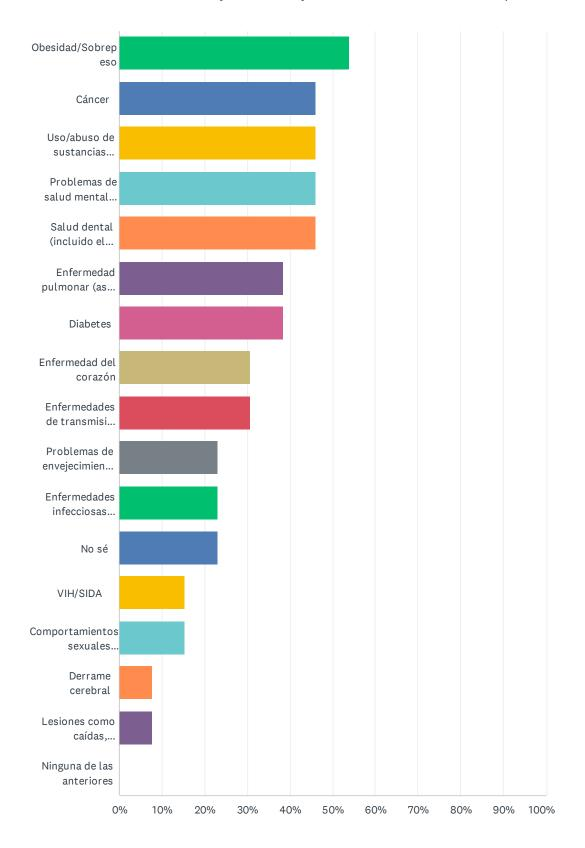
| ANSWER CHOICES | RESPONSES | |
|------------------------|-----------|-----|
| College Graduate | 36.81% | 60 |
| Some College | 27.61% | 45 |
| Graduate School | 15.95% | 26 |
| High School Graduate | 12.88% | 21 |
| Doctorate | 3.07% | 5 |
| Some High School | 1.84% | 3 |
| Other (please specify) | 1.84% | 3 |
| K-8 grade | 0.00% | 0 |
| TOTAL | | 163 |

Q14 To be entered into a drawing to win a \$50 CDC gift card, please enter your email address.

Answered: 89 Skipped: 74

Q1 ¿Cuáles son los mayores problemas o preocupaciones de salud en el condado de Crawford? (Marque todo lo que corresponda)

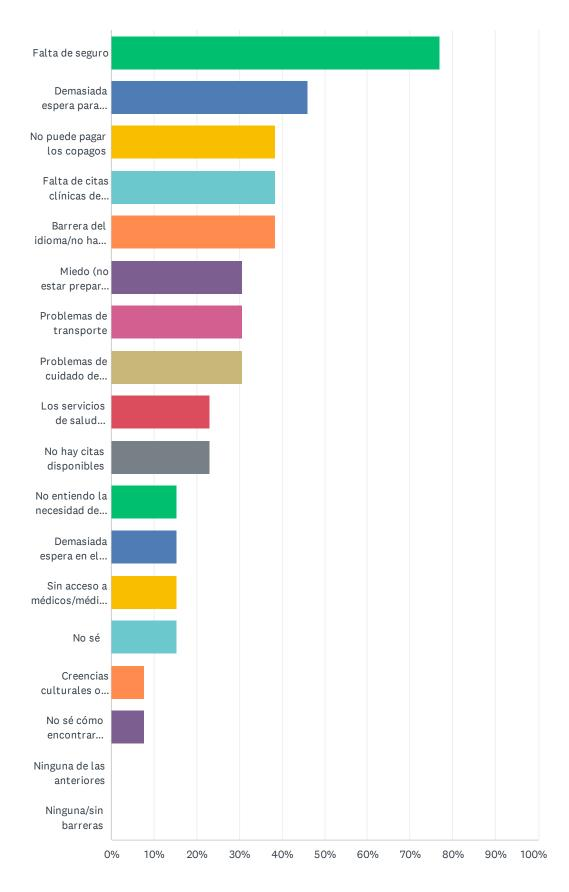
Answered: 13 Skipped: 0



| ANSWER CHOICES | RESPONS | SES |
|---|---------|-----|
| Obesidad/Sobrepeso | 53.85% | 7 |
| Cáncer | 46.15% | 6 |
| Uso/abuso de sustancias (alcohol, drogas [ilegales y/o recetadas], tabaco, vapeo) | 46.15% | 6 |
| Problemas de salud mental como depresión, ira, suicidio, etc. | 46.15% | 6 |
| Salud dental (incluido el dolor de muelas) | 46.15% | 6 |
| Enfermedad pulmonar (asma, EPOC) | 38.46% | 5 |
| Diabetes | 38.46% | 5 |
| Enfermedad del corazón | 30.77% | 4 |
| Enfermedades de transmisión sexual | 30.77% | 4 |
| Problemas de envejecimiento como demencia/enfermedad de Alzheimer, pérdida de audición, pérdida de memoria o artritis | 23.08% | 3 |
| Enfermedades infecciosas como la gripe o intoxicación alimentaria | 23.08% | 3 |
| No sé | 23.08% | 3 |
| VIH/SIDA | 15.38% | 2 |
| Comportamientos sexuales inseguros | 15.38% | 2 |
| Derrame cerebral | 7.69% | 1 |
| Lesiones como caídas, quemaduras o envenenamiento | 7.69% | 1 |
| Ninguna de las anteriores | 0.00% | 0 |
| Total Respondents: 13 | | |

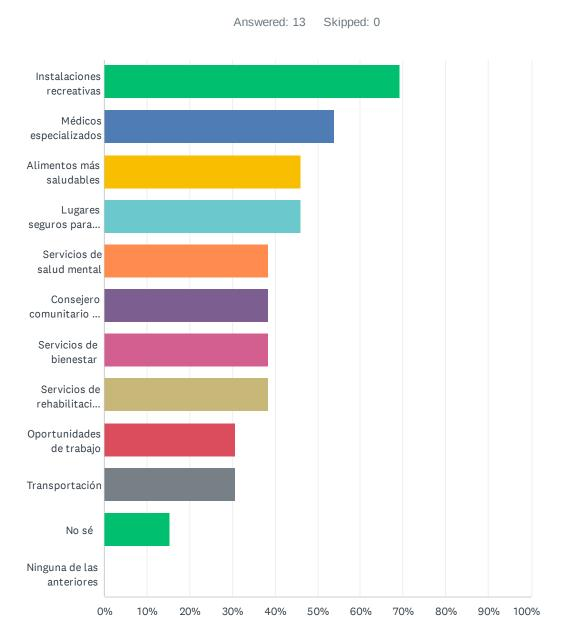
Q2 ¿Qué impide que las personas de su comunidad busquen tratamiento médico? (Marque todo lo que corresponda)

Answered: 13 Skipped: 0



| ANSWER CHOICES | RESPONSE | ES |
|---|----------|----|
| Falta de seguro | 76.92% | 10 |
| Demasiada espera para obtener una cita para ver al médico | 46.15% | 6 |
| No puede pagar los copagos | 38.46% | 5 |
| Falta de citas clínicas de atención de urgencia/a altas horas de la noche/los fines de semana | 38.46% | 5 |
| Barrera del idioma/no hablo mi idioma | 38.46% | 5 |
| Miedo (no estar preparado para afrontar un problema de salud) | 30.77% | 4 |
| Problemas de transporte | 30.77% | 4 |
| Problemas de cuidado de niños | 30.77% | 4 |
| Los servicios de salud demasiado lejos | 23.08% | 3 |
| No hay citas disponibles | 23.08% | 3 |
| No entiendo la necesidad de ver al doctor | 15.38% | 2 |
| Demasiada espera en el consultorio del médico | 15.38% | 2 |
| Sin acceso a médicos/médicos de atención primaria | 15.38% | 2 |
| No sé | 15.38% | 2 |
| Creencias culturales o religiosas | 7.69% | 1 |
| No sé cómo encontrar médicos | 7.69% | 1 |
| Ninguna de las anteriores | 0.00% | 0 |
| Ninguna/sin barreras | 0.00% | 0 |
| Total Respondents: 13 | | |

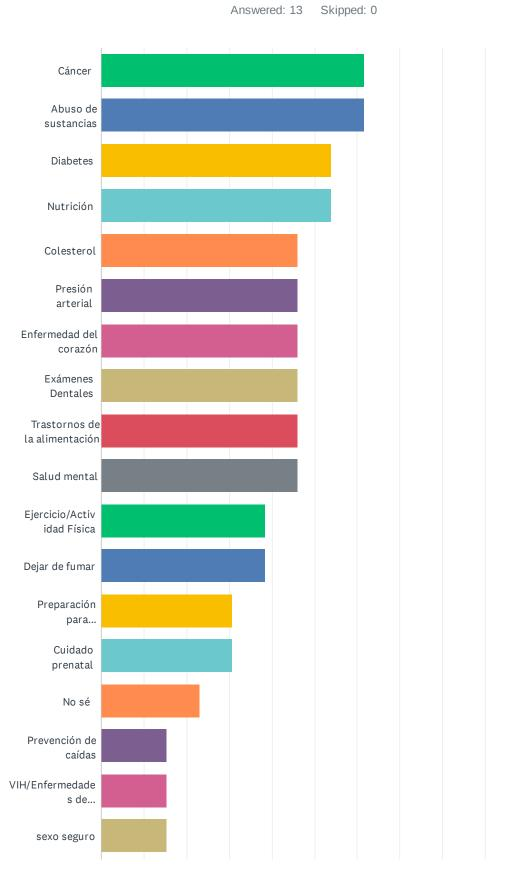
Q3 ¿Qué se necesita para mejorar la salud de su familia y vecinos? (Marque todo lo que corresponda)

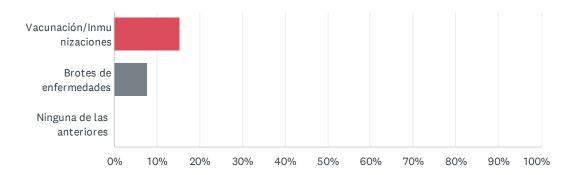


7/21

| ANSWER CHOICES | RESPONSES | |
|---|-----------|---|
| Instalaciones recreativas | 69.23% | 9 |
| Médicos especializados | 53.85% | 7 |
| Alimentos más saludables | 46.15% | 6 |
| Lugares seguros para caminar/jugar | 46.15% | 6 |
| Servicios de salud mental | 38.46% | 5 |
| Consejero comunitario / coordinador de recursos | 38.46% | 5 |
| Servicios de bienestar | 38.46% | 5 |
| Servicios de rehabilitación por abuso de sustancias | 38.46% | 5 |
| Oportunidades de trabajo | 30.77% | 4 |
| Transportación | 30.77% | 4 |
| No sé | 15.38% | 2 |
| Ninguna de las anteriores | 0.00% | 0 |
| Total Respondents: 13 | | |

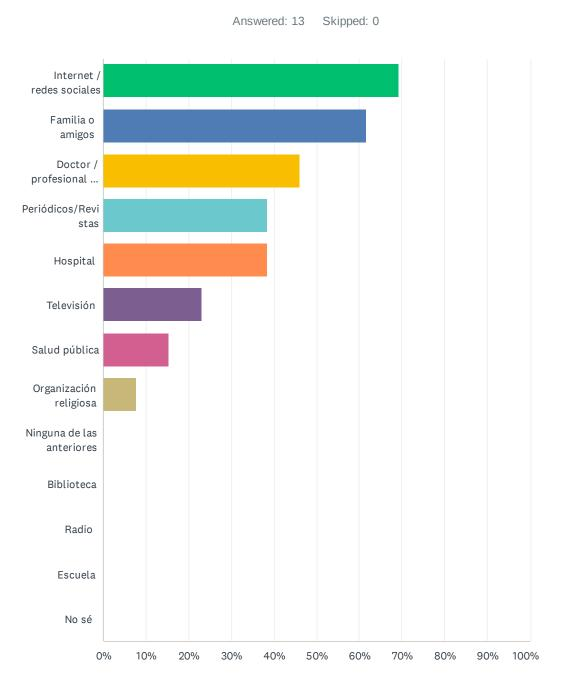
Q4 ¿Qué exámenes de salud o servicios de educación/información se necesitan en su comunidad? (Marque todo lo que corresponda)





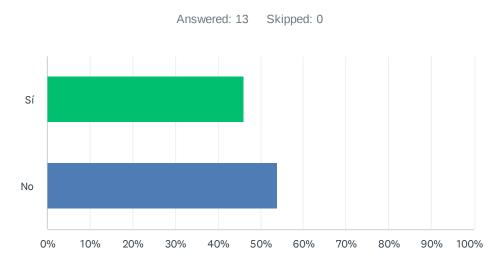
| ANSWER CHOICES | RESPONSES | |
|--|-----------|---|
| Cáncer | 61.54% | 8 |
| Abuso de sustancias | 61.54% | 8 |
| Diabetes | 53.85% | 7 |
| Nutrición | 53.85% | 7 |
| Colesterol | 46.15% | 6 |
| Presión arterial | 46.15% | 6 |
| Enfermedad del corazón | 46.15% | 6 |
| Exámenes Dentales | 46.15% | 6 |
| Trastornos de la alimentación | 46.15% | 6 |
| Salud mental | 46.15% | 6 |
| Ejercicio/Actividad Física | 38.46% | 5 |
| Dejar de fumar | 38.46% | 5 |
| Preparación para emergencias | 30.77% | 4 |
| Cuidado prenatal | 30.77% | 4 |
| No sé | 23.08% | 3 |
| Prevención de caídas | 15.38% | 2 |
| VIH/Enfermedades de transmisión sexual | 15.38% | 2 |
| sexo seguro | 15.38% | 2 |
| Vacunación/Inmunizaciones | 15.38% | 2 |
| Brotes de enfermedades | 7.69% | 1 |
| Ninguna de las anteriores | 0.00% | 0 |
| Total Respondents: 13 | | |

Q5 ¿De dónde obtienen usted y su familia la mayor parte de su información de salud? (Marque todo lo que corresponda)

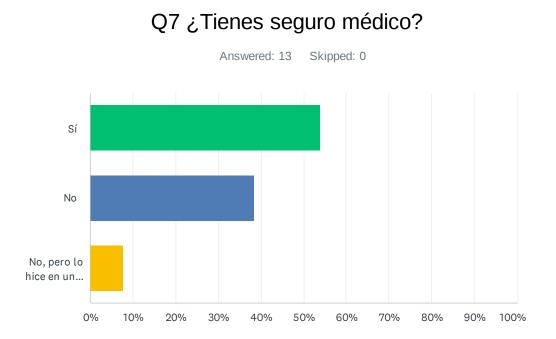


| ANSWER CHOICES | RESPONSES | |
|----------------------------------|-----------|---|
| Internet / redes sociales | 69.23% | 9 |
| Familia o amigos | 61.54% | 8 |
| Doctor / profesional de la salud | 46.15% | 6 |
| Periódicos/Revistas | 38.46% | 5 |
| Hospital | 38.46% | 5 |
| Televisión | 23.08% | 3 |
| Salud pública | 15.38% | 2 |
| Organización religiosa | 7.69% | 1 |
| Ninguna de las anteriores | 0.00% | 0 |
| Biblioteca | 0.00% | 0 |
| Radio | 0.00% | 0 |
| Escuela | 0.00% | 0 |
| No sé | 0.00% | 0 |
| Total Respondents: 13 | | |

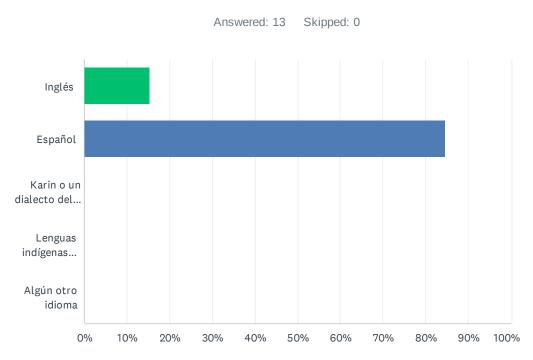
Q6 ¿Ha tenido un examen físico de rutina en los últimos dos años?



| ANSWER CHOICES | RESPONSES | |
|----------------|-----------|----|
| Sí | 46.15% | 6 |
| No | 53.85% | 7 |
| TOTAL | | 13 |



| ANSWER CHOICES | RESPONSES | |
|--|-----------|----|
| Sí | 53.85% | 7 |
| No | 38.46% | 5 |
| No, pero lo hice en un momento anterior/trabajo anterior | 7.69% | 1 |
| TOTAL | | 13 |

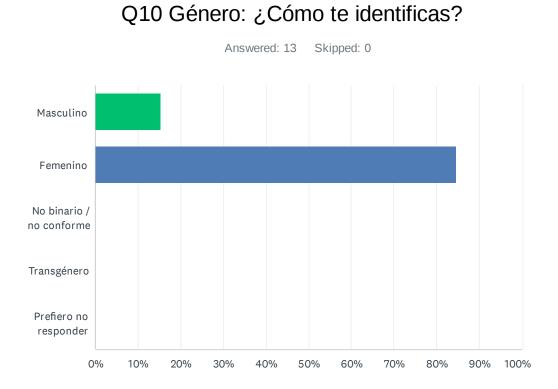


| Q8 ¿Qué idioma habla principalmente en casa? |
|--|
|--|

| ANSWER CHOICES | RESPONSES |
|---------------------------------|-----------|
| Inglés | 15.38% 2 |
| Español | 84.62% 11 |
| Karin o un dialecto del birmano | 0.00% 0 |
| Lenguas indígenas sudanesas | 0.00% 0 |
| Algún otro idioma | 0.00% 0 |
| TOTAL | 13 |

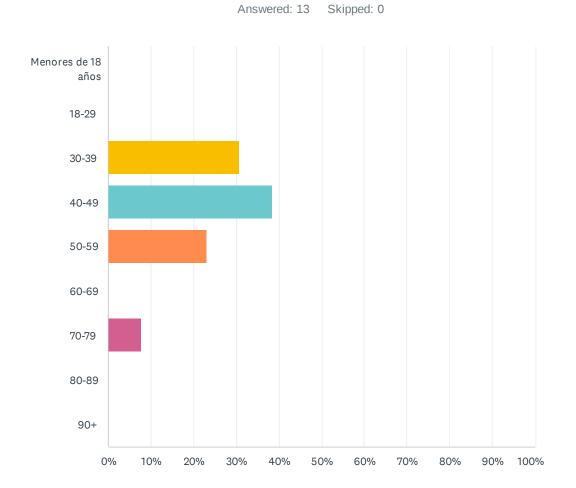
Q9 ¿En qué código postal se encuentra su casa? (ingrese el código postal de 5 dígitos)

Answered: 13 Skipped: 0



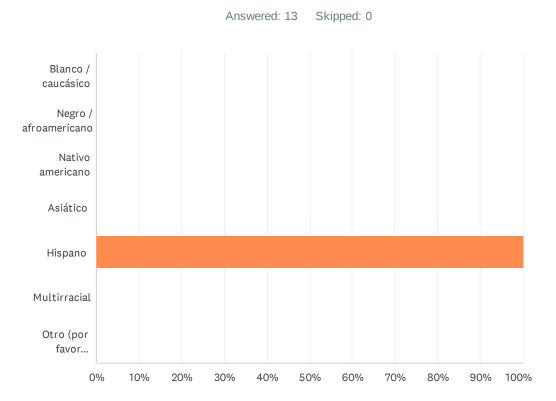
| ANSWER CHOICES | RESPONSES |
|--------------------------|-----------|
| Masculino | 15.38% 2 |
| Femenino | 84.62% 11 |
| No binario / no conforme | 0.00% 0 |
| Transgénero | 0.00% 0 |
| Prefiero no responder | 0.00% 0 |
| TOTAL | 13 |

17/21

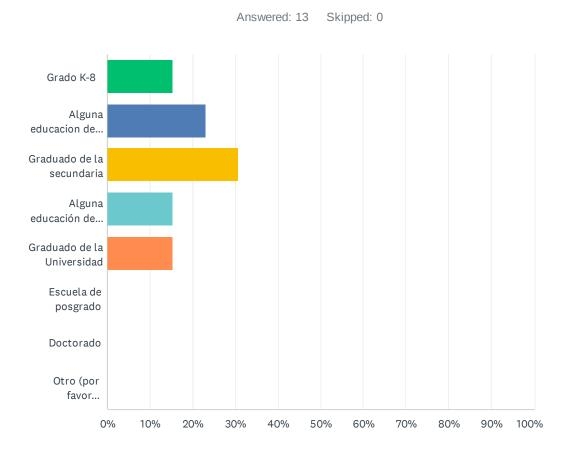


Q11 ¿Qué categoría a continuación incluye su edad?

| ANSWER CHOICES | RESPONSES | |
|--------------------|-----------|----|
| Menores de 18 años | 0.00% | 0 |
| 18-29 | 0.00% | 0 |
| 30-39 | 30.77% | 4 |
| 40-49 | 38.46% | 5 |
| 50-59 | 23.08% | 3 |
| 60-69 | 0.00% | 0 |
| 70-79 | 7.69% | 1 |
| 80-89 | 0.00% | 0 |
| 90+ | 0.00% | 0 |
| TOTAL | | 13 |



| ANSWER CHOICES | RESPONSES | |
|------------------------------|-----------|----|
| Blanco / caucásico | 0.00% | 0 |
| Negro / afroamericano | 0.00% | 0 |
| Nativo americano | 0.00% | 0 |
| Asiático | 0.00% | 0 |
| Hispano | 100.00% | 13 |
| Multirracial | 0.00% | 0 |
| Otro (por favor especifique) | 0.00% | 0 |
| TOTAL | | 13 |



Q13 ¿Cual es tu nivel más alto de educación?

| ANSWER CHOICES | RESPONSES | |
|------------------------------------|-----------|----|
| Grado K-8 | 15.38% | 2 |
| Alguna educacion de la secundaria | 23.08% | 3 |
| Graduado de la secundaria | 30.77% | 4 |
| Alguna educación de la universidad | 15.38% | 2 |
| Graduado de la Universidad | 15.38% | 2 |
| Escuela de posgrado | 0.00% | 0 |
| Doctorado | 0.00% | 0 |
| Otro (por favor especifique) | 0.00% | 0 |
| TOTAL | | 13 |

Q14 Para participar en un sorteo para ganar una tarjeta de regalo de CDC de \$50, ingrese su correo electrónico.

Answered: 8 Skipped: 5

APPENDIX C

Crawford County Health Rankings

2022 CRAWFORD COUNTY MEMORIAL HOSPITAL COMMUNITY HEALTH NEEDS ASSESSMENT

COUNTY

Crawford, IA 2022

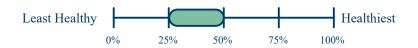
V

Rank #59 of 99 counties in Iowa

Health Outcomes

Health outcomes represent how healthy a county is right now, in terms of length of life but quality of life as well.

Crawford (CF) is ranked in the lower middle range of counties in Iowa (Lower 25%-50%).

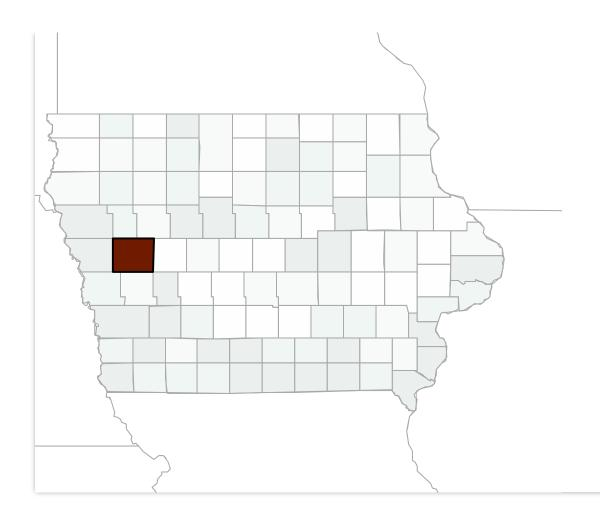


Health Factors

Health Factors represent those things we can modify to improve the length and quality of life for residents.

Crawford (CF) is ranked among the least healthy counties in lowa (Lowest 0%-25%).





County Demographics

| | County | Iowa |
|--|--------|-----------|
| Population | 16,834 | 3,163,561 |
| % below 18 years of age | 25.1% | 22.9% |
| % 65 and older | 18.0% | 17.9% |
| % Non-Hispanic Black | 3.1% | 4.0% |
| % American Indian & Alaska Native | 1.4% | 0.6% |
| % Asian | 2.7% | 2.8% |
| % Native Hawaiian/Other Pacific Islander | 0.3% | 0.2% |
| % Hispanic | 29.9% | 6.5% |
| % Non-Hispanic White | 63.4% | 84.5% |
| % not proficient in English | 10% | 2% |
| % Females | 49.0% | 50.2% |

| % Rural | 51.8% | 36.0% |
|---------|-------|-------|
| | | |

Show Less

County Snapshot

Show areas to explore

Show areas of strength

Trends Available

| Health Outcomes | | | | | |
|-----------------|-------------------------|--|--|--|--|
| Length of Life | | lowa | United States | | |
| ~ | 6,000 | 6,500 | 7,300 | | |
| | Crawford (CF) County | lowa | United States | | |
| | 20% | 14% | 17% | | |
| | 3.8 | 3.1 | 3.9 | | |
| | 4.1 | 4.1 | 4.5 | | |
| | 6% | 7% | 8% | | |
| | | Crawford (CF) County 20% 3.8 4.1 | County Iowa Image: County 6,000 6,000 6,500 Image: Crawford (CF) County Iowa Image: Crawf | | |

Additional Health Outcomes (not included in overall ranking)

Health Factors

| Health Behaviors | Crawford (CF) County | lowa | United States |
|----------------------------------|-------------------------|------|---------------|
| Adult Smoking | 19% | 17% | 16% |
| Adult Obesity | 39% | 34% | 32% |
| Food Environment Index | 7.6 | 8.4 | 7.8 |
| Physical Inactivity | 35% | 26% | 26% |
| Access to Exercise Opportunities | 53% | 73% | 80% |

| Excessive Drinking | | 20% | 25% | 20% |
|---------------------------------|---|-------|-------|-------|
| Alcohol-Impaired Driving Deaths | ~ | 8% | 27% | 27% |
| Sexually Transmitted Infections | ~ | 475.6 | 508.5 | 551.0 |
| Teen Births | | 25 | 16 | 19 |

Additional Health Behaviors (not included in overall ranking)

| Clinical Care | | Crawford (CF) County | lowa | United States |
|----------------------------|---|-------------------------|---------|---------------|
| Uninsured | ~ | 12% | 6% | 11% |
| Primary Care Physicians | ~ | 5,610:1 | 1,350:1 | 1,310:1 |
| Dentists | ~ | 2,100:1 | 1,440:1 | 1,400:1 |
| Mental Health Providers | | 1,530:1 | 570:1 | 350:1 |
| Preventable Hospital Stays | ~ | 3,383 | 3,134 | 3,767 |
| Mammography Screening | ~ | 51% | 53% | 43% |
| Flu Vaccinations | ~ | 46% | 54% | 48% |

Additional Clinical Care (not included in overall ranking)

| Social & Economic Factors | | Crawford (CF) County | lowa | United States |
|--------------------------------------|---|-------------------------|------|---------------|
| High School Completion | | 82% | 92% | 89% |
| Some College | | 46% | 71% | 67% |
| Unemployment | ~ | 5.2% | 5.3% | 8.1% |
| Children in Poverty | ~ | 14% | 12% | 16% |
| Income Inequality | | 4.7 | 4.2 | 4.9 |
| Children in Single-Parent Households | | 28% | 21% | 25% |
| Social Associations | | 8.3 | 14.8 | 9.2 |
| Violent Crime | ~ | 59 | 282 | 386 |

| Injury Deaths | | 84 | 70 | 76 |
|---------------|--|----|----|----|
|---------------|--|----|----|----|

Additional Social & Economic Factors (not included in overall ranking)

| Physical Environment | | Crawford (CF) County | Iowa | United States |
|------------------------------------|---|-------------------------|------|---------------|
| Air Pollution - Particulate Matter | ~ | 8.0 | 8.2 | 7.5 |
| Drinking Water Violations | | No | | |
| Severe Housing Problems | | 12% | 12% | 17% |
| Driving Alone to Work | | 82% | 80% | 75% |
| Long Commute - Driving Alone | | 17% | 21% | 37% |

►

.